FIDELITY FIXED INCOME TRUST **FUND FACT SHEET – MAY 2020**




| Fund Manager | Joseph Nii Okai Afful |
|----------------------------|-------------------------------|
| Inception Date | 1 st October, 2019 |
| Currency | Ghana Cedi (GHs) |
| Fund Size | GHs 10.03 million |
| Unit Price | 0.1104113 |
| Minimum Initial Investment | GHs100 |
| Minimum Top up amount | GHs10 |
| Subscription Fee | Nil |
| Redemption Fee | Nil |
| Valuation Period | Daily |
| Management Fee | 2% p.a |

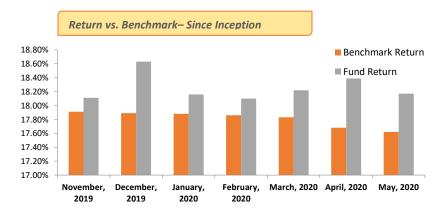
Investment Objective

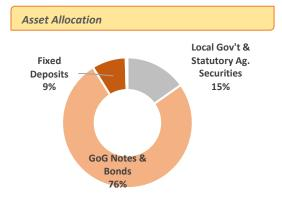
The Fidelity Fixed Income Trust ("The Trust") is an open-ended Unit Trust that will invest primarily in Fixed Income Securities. The Fixed Income Trust has an objective of preserving and enhancing unit holder's wealth to meet medium to long term financial goals while at the same time creating liquidity to meet immediate needs of the unit holders.

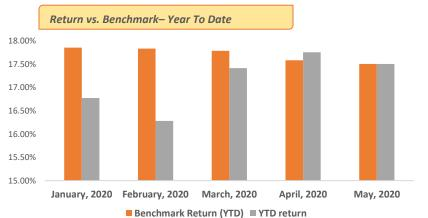
Portfolio Strategy

The Unit Trust invests in a mix of debt securities and cash, which may be varied periodically as the Manager consistently looks out for lucrative opportunities in different asset classes, based on the macroeconomic environment and the market cycle. This dynamic approach to asset allocation will maximize the potential in achieving the return objective of the Trust.









Performance

Since inception, the Fidelity FIT's rate of return - annualised was 18.17% against its benchmark of 17.62%.

The Fidelity FIT's rate of return YTD - annualised was 17.50% against its benchmark of 17.50%.

The Fidelity FIT will seek to stay long in Bonds with an overweight allocation in Government of Ghana securities in the coming months.

| SINCE INCEPTION | Nov 2019 | Dec 2019 | Jan 2020 | Feb 2020 | Mar 2020 | Apr 2020 | May 2020 |
|-----------------|----------|----------|----------|----------|----------|----------|----------|
| Benchmark | 17.91% | 17.89% | 17.88% | 17.86% | 17.83% | 17.68% | 17.62% |
| Fund Return | 18.11% | 18.63% | 18.16% | 18.10% | 18.22% | 18.39% | 18.17% |

| YEAR TO DATE | Jan 2020 | Feb 2020 | Mar 2020 | Apr 2020 | May 2020 |
|--------------|----------|----------|----------|----------|----------|
| Benchmark | 17.85% | 17.83% | 17.78% | 17.58% | 17.50% |
| Fund Return | 16.77% | 16.28% | 17.41% | 17.75% | 17.50% |

The performance data shown represents past performance, which is no Guarantee of future investment results. Investment returns and principal value may fluctuate. Current performance may be lower or higher than that shown

Fidelity Securities Limited 1st Floor, Ridge Tower-Ridge, Accra PMB 43, Cantonments, Accra T: +233 302 214490

Trustee: Guarantee Trust Bank (Ghana) Ltd

Auditor: Ernst & Young W: www.fidelitysecuritieslimited.com.gh